Genie® GS™-4655

Specifications

Models	GS-4655 E-Drive	
Measurements	US	Metric
Working height max indoor ⁽¹⁾	51 ft 9 in	15.95 m
Working height max outdoor ⁽¹⁾	27 ft 6 in	8.55 m
A Platform height max indoor	45 ft 9 in	13.95 m
Platform height max outdoor	21 ft 6 in	6.55 m
B Platform height - stowed	5 ft 5 in	1.64 m
© Platform length - outside	9 ft 4 in	2.84 m
© Platform length - outside, extended	13 ft 4 in	4.10 m
Slide-out platform extension deck - length	4 ft	1.22 m
Platform width - outside	4 ft 5 in	1.35 m
Guardrail height	3 ft 7.3 in	1.10 m
Toeboard height	6 in	15 cm
■ Height - stowed (folding rails)	9 ft 1 in	2.77 m
■ Height - stowed (rails lowered)	6 ft 6 in	1.98 m
C Length machine - stowed	10 ft 2 in	3.11 m
■ Length machine - stowed, extended	14 ft 2 in	4.33 m
(1) Width	55.3 in	1.41 m
(1) Wheelbase	8 ft 1 in	2.47 m
Ground clearance (center) - pothole guards retracted	5.9 in	15 cm
Ground clearance - pothole guards deployed	0.75 in	2 cm

۲ı	r0	du	Cti	VI	ľV

1 Toution Tity		
Maximum platform occupancy (in/out)	3/2	3/2
Lift capacity	770 lb	350 kg
Lift capacity - extension deck extended	300 lb	136 kg
Max. platform drive height	45 ft 9 in	13.95 m
Drive speed - stowed	2.5 mph	4.0 km/h
Drive speed - raised	0.5 mph	0.8 km/h
Gradeability - stowed ⁽²⁾	25 %	25 %
Turning radius - inside/outside	12 in/ 10 ft	31 cm/ 3.05 m
Lifting speed - raise/lower	92/58 sec	92/58 sec
Tilt sensor activation (front to back/side to side)	3°/1.5°	3°/1.5°
Tires - solid non-marking	15×5 in	38×13 cm

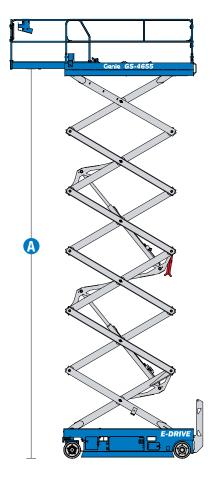
Power

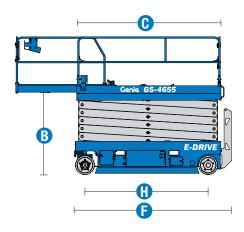
Vibrations

Power	24 V DC (4×12 V 300	24 V DC (4×12 V 300	
	Ah)	Ah)	
Hydraulic tank capacity (E-Drive)	7.5 gal	28.4 L	
Weight ⁽³⁾ and Floor Loading ⁽⁴⁾			
Weight	8,160 lb	3,701 kg	
Tire load max.	3,682 lb	1,670 kg	
Tire contact pressure	210 psi	1,451 kPa	
Occupied floor pressure	205 psf	9.81 kPa	
Sound and Vibration Levels			
Sound Pressure level (ground workstation)	< 70 dBA	<70 dBA	
Sound Pressure level (platform workstation)	< 70 dBA	< 70 dBA	

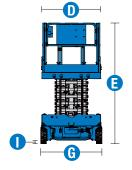
 $< 2.5 \text{ m/s}^2$

 $< 2.5 \text{ m/s}^2$





- (1) The metric equivalent of working height adds 2 m to platform height. US adds 6 ft to platform height.
 (2) Gradeability applies to driving on slopes and may vary depending on options and machine configurations. See operator's manual for details regarding slope ratings.
 (3) Weight refers to standard configuration and may vary depending on options and/or country standards.
 (4) Floor loading information is approximate and may vary depending on options and machine configurations. It should be used only with adequate safety factors.





Genie® GS™-4655

Models

• GS-4655, E-Drive

Op ^s	tion availability	S	S+	Bt0
<u></u>	AGM Maintenance-free batteries			0
Power	Rear recessed charger receptacle	V	V	V
P				
	Power to platform with RCBO		0	0
	Power to platform, no RCBO	V	V	V
	Air line to platform			
	Automotive-style horn		0	0
	Lift Tools Work Tray		0	0
	AC power to platform	V	V	V
	Descent, tilt and motion alarm	V	V	V
Platform	Diamond plate platform	V	V	V
월	Dual LED flashing beacons	V	V	V
<u>a</u>	Electric horn	V	V	V
-	Folding rails, Full-height swing gate	V	V	V
	Lanyard attachment points	V	V	V
	Platform control guard	V	V	V
	Platform load sense system	✓	V	V
	Proportional drive and lift	V	V	V
	Slide out extension deck	V	V	V
	SmartLink dual zone control system	V	V	V
	Lift Connect Telematics		0	0
	Lift Connect with Access Manager upgrade		0	0
	Eco32 biodegradable hydraulic oil		0	0
	Auxiliary platform lowering	V	V	V
	Dual front wheel AC electric drive motors	V	V	V
S	Dual wheel multi-disc brakes	✓	V	V
Chassis	Electric brake release	V	V	V
ha	Manual brake release	✓	V	V
O	On board diagnostic system with battery indicator	V	V	V
	Pothole protection	V	V	V
	Side and rear fork pockets	V	V	V
	Solid non-marking tires	V	V	V
	Tech Pro Link connector	V	V	V
	Tie-down and lifting points	V	V	V

S Standard +
BtO Build to Order
Options








Indoor & Outdoor Use

Max Lift Capacity

E-Drive



Genie Genuine Accessories(1)

- Lift Tools Productivity Tools
- Lift Connect Telematics
- Tech Pro Link Handheld Device

(1) More accessories available from Genie Genuine Parts.

Product specifications are subject to change without notice or obligation. Photographs and/or drawings herein are for illustrative purposes only. Refer to the appropriate Operator's Manual for instructions on proper equipment use. Failure to follow instructions in the Operator's Manual may result in serious injury or death. The only warranty applicable to our equipment is the standard written warranty applicable to the particular product and sale and we make no other warranty, express or implied. Products and services listed may be trademarks, service marks or trade names of Terex Corporation and/or their subsidiaries in the USA and many other countries. Terex, Genie, Quality By Design, Xtra Capacity, Lift Power, Lift Guard, Lift Tools, Lift Connect and Tech Pro Link are registered trademarks of Terex Corporation or its subsidiaries.

Updated 04/21 GEN0000



